

National Centre of Epidemiology

IN THIS ISSUE:

· ILI incidence and

related deaths

• Emergency room

admission trends

• Drug purchase trends

Estimated cases of ILI

in Italy and A/H1N1v

trends

Pg. 1

Pg. 2

Pa. 3

Pg. 4

### **FLUNEWS**

### **ITALY**

## Influenza Like Illness (ILI) sentinel surveillance:

(http://www.iss.it/iflu/)

Art Relian Screpture Influence

Completeness of reporting in epiweek 51 was 95% (20/21 regions reporting).

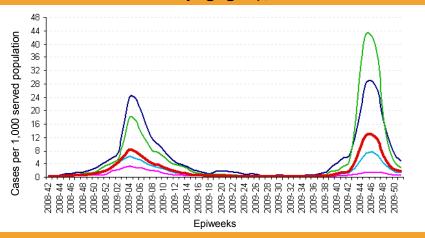
The incidence of ILI, as detected through sentinel surveillance, was 1.79 cases per 1,000, decreased compared with the previous epiweek. In the age group 0-4 years the incidence was 5.04‰. Among patients aged 5-14 years the incidence was 3.0‰, among those aged 15-64 years it was 1.5‰, while the incidence among patients 65 years or more, was 0.69‰. After having peaked in epiweek 46 (incidence 12.89‰), the ILI epicurve is still descending.


Reporting period epiweek 51 (14-20 December 2009)

#### **HIGHLIGHTS:**

- ⇒The epidemic curve for ILI cases in Italy is decreasing.
- ⇒The number of deaths due to A/H1N1v is decreasing.
- ⇒Emergency room admissions for ARS are not breaching alarm/alert thresholds.
- ⇒Purchase of pain killers, antibiotics and antivirals was decreasing in epiweek 50.

### Incidence of ILI by age group, seasons 2008-09 and 2009-10





2004-05

2005-06

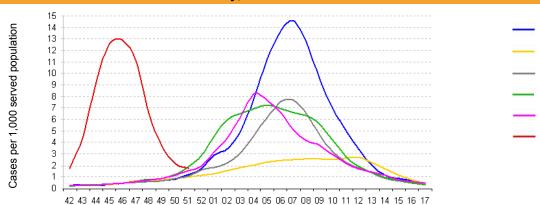
2006-07

2007-08

2008-09

2009-10

### Incidence of ILI in Italy, seasons 2004-05 to 2009-2010



### ILI surveillance methodology:

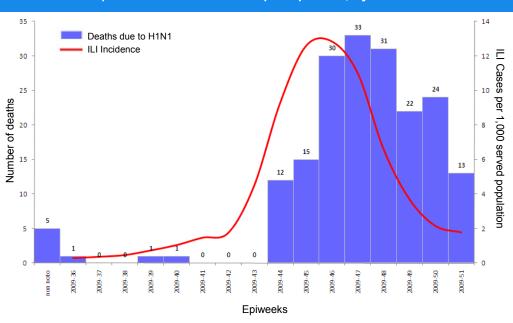
The Italian surveillance system for influenza is based on a network of sentinel community based physicians in the 21 regions and autonomous provinces of the country. Incidence rates are therefore not based on consultations but on the served population of each reporting physician each week. Incidence data per 1,000 patients is provided globally and by age group. For more information on the Influent surveillance system consult the website http://www.iss.it/iflu/ (in Italian).

This bulletin is a translation of FluNews, the official report combining the information of all the epidemiological surveillance systems monitoring the influenza pandemic in Italy. The original version in Italian is produced by the National Centre of Epidemiology (CNESPS) of the Italian National Institute of Health (http://www.epicentro.iss.it/focus/h1n1/archivioflunews.asp)

**Epiweeks** 

# Estimated cases of ILI and Influenza A/H1N1v related deaths

### Influenza A/H1N1v related deaths per epiweek, by date of death



### Estimated cases of ILI in Italy

Epiweek 2009	Estimated cases
43	270,000
44	557,000
45	756,000
46	772,000
47	661,000
48	396,000
49	223,000
50	130,000
51	107,000
Total	3,872,000

Data is constantly updated as reporting completeness increases. Therefore figures for previous epiweeks will vary among FluNews bulletins, with the latest being the most reliable.

### Surveillance of A/H1N1v mortality:

In epiweek 51, 13 deaths were reported. The trend of A/H1N1v related deaths by date of exitus is decreasing compared with the three previous epiweeks.

40% of deaths were among women. 5.3% were among children under the age of 14 and 26.6% among adults aged 65 and over. The most affected age groups were 15-44 yrs (35.1% of deaths) and the 45-64 yrs (32.4%).

The most affected Italian region was Campania where 25% of all A/H1N1v deaths have occurred, followed by Puglia (15%), and Piemonte, Lombardia, Emilia Romagna and Sicilia (6% each).

83% of the people who died had a pre-existing risk factor.

With the decrease in ILI incidence the number of deaths is also decreasing. In Epiweek 51, 13 deaths were reported. 188 people have died due to influenza A/H1N1v in Italy since the beginning of the pandemic.



### **Mortality Data:**

Since the 19th of November, a special surveillance for hospitalized and severe cases as well as fatalities due to Influenza A/H1N1v was activated in Italy.

Each region compiles online individual case forms as severe cases and deaths occur and aggregate data weekly.

This bulletin is a translation of FluNews, the official report combining the information of all the epidemiological surveillance systems monitoring the influenza pandemic in Italy. The original version in Italian is produced by the National Centre of Epidemiology (CNESPS) of the Italian National Institute of Health (http://www.epicentro.iss.it/focus/h1n1/archivioflunews.asp)

# Emergency room admission trends

# Admission to Emergency Rooms (ERs) for acute respiratory syndromes (ARS) sentinel surveillance

Completeness of reporting in epiweek 51 was 100% (14/14 regions presently reporting). See the methods box below for further details.

In the 51st epiweek, 4.5% of all people who accessed the sentinel ERs were diagnosed with acute respiratory syndrome, of those 28.3% were admitted to hospital.

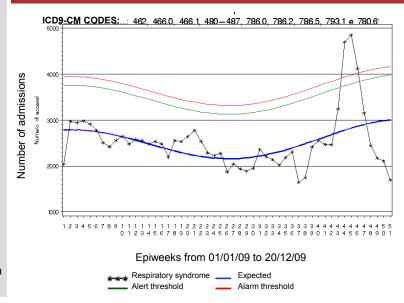
Compared with the previous epiweeks, the number of ER admissions has decreased and no epidemic threshold was breached both globally and by age group.

Compared with the previous reporting period, the proportion of ER admissions for ARS is decreasing.

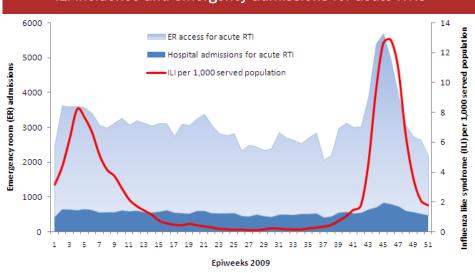
#### LIMITS:

The system is influenced by the different ways of accessing emergency services in the country. However it captures in a timely fashion the increase in admissions for acute respiratory syndromes that is an indirect indicator of increased activity of influenza viruses.

### Admissions for acute respiratory syndromes in sentinel ERs, all age groups



### ILI incidence and emergency admissions for acute RTIs



# ER admission surveillance methodology:

surveillance

network was established among Italian emergency services that had an automatic recording system for admissions with immediate regional updates as of August 2009. 16 of the 21 Italian regions adhered (76.2%). Of these, 14 identified at least one emergency service that would send data for surveillance and constitute to date the reporting units of the system.

The surveillance system is based on the weekly transmission of the total number of ER admission to the regional health institutions. They select those whose main diagnosis is coded an acute respiratory syndrome based on the ICD9-CM coding system. One year historical data, when available, was received by the adhering regions and the estimated number of weekly admission, alert and alarm epidemic thresholds were calculated using a time series model (cyclic regression analysis) that takes into account the seasonality of the disease. Each week the actual number of admissions is compared with the estimated one and threshold breach documented.

This bulletin is a translation of FluNews, the official report combining the information of all the epidemiological surveillance systems monitoring the influenza pandemic in Italy. The original version in Italian is produced by the National Centre of Epidemiology (CNESPS) of the Italian National Institute of Health (http://www.epicentro.iss.it/focus/h1n1/archivioflunews.asp)

# Drug purchase trends

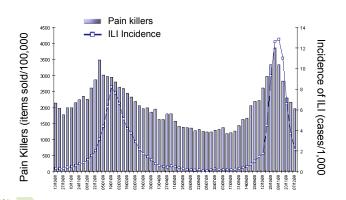
#### Drug purchase trends on a representative sample of 2,500 pharmacies (epiweek 50)

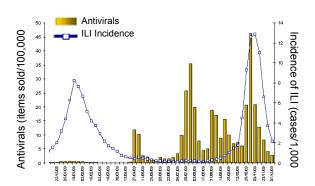
Drug purchase data is always reported one week after the current epiweek, therefore all comparisons with the ILI surveillance data reflect the epiweek before the reporting period of this bulletin.

Between the 7th and the 13th of December, the purchase of antibiotics and pain killers increased by 11% and 13% respectively compared with the same period last year. However when compared with the previous epiweek, both decreased (-17% and -10% respectively).

Antiviral purchase was 3 items/100,000 inhabitants, a 33% decrease compared with the previous epiweek, consistently with the decrease in the incidence of ILI. The regional situation is extremely diverse with some regions such as Basilicata, Calabria and Trento province doubling purchase and others such as Friuli-Venezia-Giulia, Emilia Romagna and Abruzzo reporting a 70% decrease.

### Weekly trends in the purchase of painkillers and antivirals





#### Drug purchase monitoring methodology:

Drug purchase data is always reported one week later that the surveillance week. Data reports the drugs classified by the Italian system as class A (reimbursable by the Italian MoH), class C (non-reimbursable) and self medication drugs purchased from a representative sample of 2,500 public and private pharmacies in Italy. Regional purchases for each drug item by ATC code is estimated based on these observations. For surveillance purposes, the drugs monitored are antibiotics (ATC J01), pain killers (ATC N02B), and antivirals (ATC J05AH). Analysis calculates items sold per 100,000 inhabitants, this indicator calculates the intensity of use of a specific class of drugs. Denominators are based on population estimates as of January 2009 (source ISTAT).

The trend in drug consumption is based on the Compound Annual Growth Rate: where n is the number of months in the reporting period, itemt+n and itemt the number of items/100,000 inhabitants purchased in the first and last month. Analysis is conducted by the drug epidemiology department of the Italian National Institute of Health (Iss-Cnesps) on OsMed data.

$$\left(\sqrt[n]{\frac{item_{t+n}}{item_t}} - 1\right) * 100$$

#### Acknowledgements

The production of this bulletin has been possible thanks to the contribution of Italian Regions and Autonomous Provinces which provided the data and the scientific and technical expertise of the researchers of the National Centre of Epidemiology (Antonino Bella, Roberto Da Cas, Silvia Declich, Caterina Rizzo, Maria Cristina Rota) of the Italian National Institute of Health. English adaptation and graphics by: Flavia Riccardo. Original FluNews in Italian edited by the editorial board of EpiCentro (the Italian web-based epidemiological platform for public health officers) http://www.epicentro.iss.it.